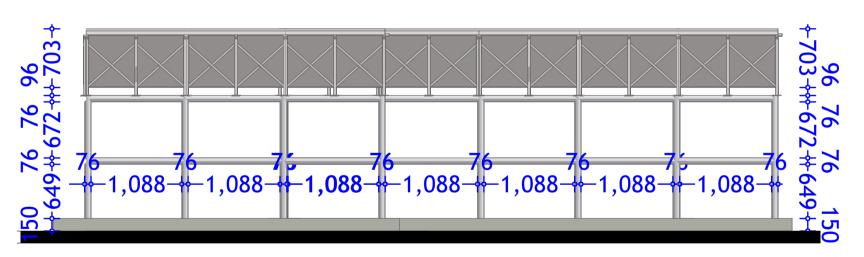
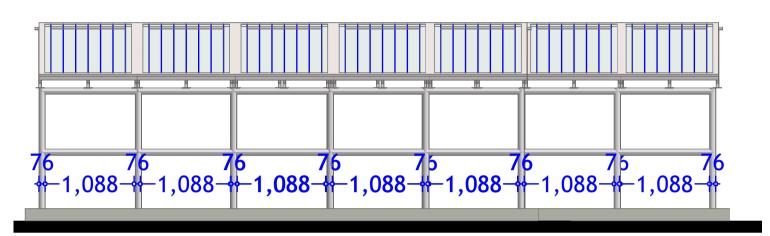


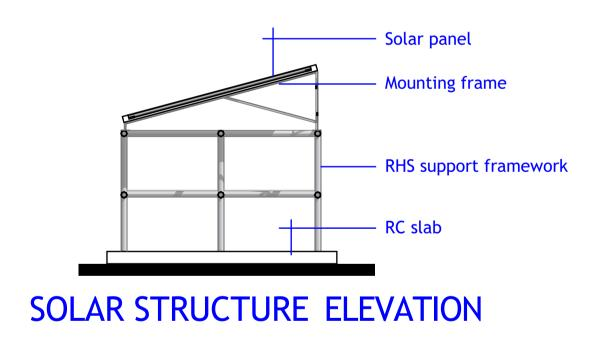
## TYPICAL 7 NO. PANEL LAYOUT



# SOLAR STRUCTURE ELEVATION



### **SOLAR STRUCTURE ELEVATION**



### **GENERAL NOTES**

- 1. All dimensions are in mm unless stated.
- All dimensions to be checked and confirmed on site before commencement of any work.
- Any discrepancy to be reported to the engineer promptly before proceeding.

### **PROJECT**

PROPOSED TYPICAL SOLAR
DETAILS FOR SOLAR
WORKS IMPLEMENTATION



SCALE		DRAWING TITLE:	S.STRUCTUR
DATE	SEPT 2019		DETAILS
		DRAWING Nº:	- DETAILS
DESIGNED BY:	Wanja.D		SHEET Nº:
DRAWN BY:	Wanja.D	PROJECT Nº:	
REVIEWED BY:			
APPROVED BY:			